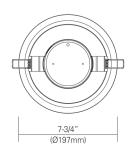
8061

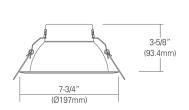
120V-277V Universal Voltage

Catalog #:	Туре
Project:	Date
Prepared by:	

6" NON-IC, Architectural LED Retrofit or New Construction Downlight







DESCRIPTION

This 6" LED recessed downlight retrofit trim with integral one piece housing is designed for easy installation when retrofitting or new construction high output lighting is needed. Designed to replace most existing 6-3/8" to 7-1/4" aperture downlights.

DESIGN FEATURES

Construction

- Heavy gauge aluminum reflector allows heat dissipation
- Designed to replace most existing 6-3/8" to 7-1/4" aperture downlights
- New construction mounting plate accessory available

Electrical


- 120-277V AC
- Dimmable TRIAC and 0-10V dimming in one module
- 50,000 hour projected life
- 15.2W, 1280lm (source), 985lm (delivered)
- 20.2W, 1710Im (source), 1295Im (delivered)
- 30W, 2570lm (source), 1915lm (delivered)
- 3000K | 3500K | 4000K | 80 CRI
- Beam Angle: 60°

Finish

Available in Haze clear finish

Installation

- Easy-quick metal connector case supplied allowing easy and sturdier wire connector
- Provided Easy-quick connector case



Certifications

- cCSAus certified for damp location
- **Energy Star listed**
- LED Light Source: 5 year limited warranty
- Other Components: 1 year limited warranty

ORDERING GUIDE Example: 8061-15-35-EN					
Model #	Wattage	ССТ		EM Option	
8061					
8061	-15 : 15W -20 : 20W * -30 : 30W **	-30 -35 -40		blank : no EM option -EM : EM Battery Backup	
Accessories	(sold separately)				
8166H	6" Non-IC New Construction Mounting Plate				
8166HIC	6" IC New Construction Mounting Plate				

⁸⁰⁶¹⁻²⁰ only available in 3500K CCT

^{** 8061-30} only available in 4000K CCT









LED Light

TEL: 800.937.6925 | Fax: 800.207.9509 | www.rplighting.com

8061

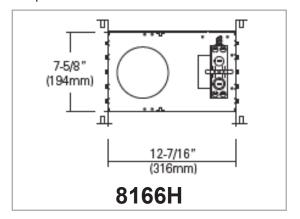
120V-277V Universal Voltage

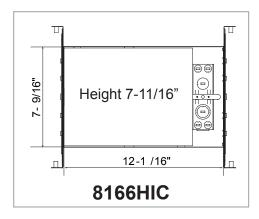
Specification & Ordering

New Construction Mounting Plate Accessory

(sold separately)

- New construction installations use mounting plate 8166H or 8166HIC
- Heavy gauge bar hangers that include captive nails allow for the housing to be secured to ceilings joist or suspended "T" bar construction are included





Compatible Dimmers:

Triac Approved Dimmers

- Lutron: Skylark SLV Series, SCL Series, Contour Series, Homeworks RPM-4U*, QS HQRD-6ND Series, QS HQRD-10ND Series, Diva DVCL Series, DVLV Series*, Nova T NT Series, Glyder GLV Series, Ariadni AYCL Series, RadioRA 2 10ND Series, Maestro Wireless MRF 2-6ND Series
- · Leviton: SureSlide 6633*
- Lutron: Skylark SELV Series*, Homeworks QS HQRD-6NA*, Maestro MAELV Series*, MRF 2-6ELV Series*, Diva DVELV Series*, NovaT * NTELV Series*, RadioRA RRD-6NA Series*

0-10V Approved Dimmers

- Lutron: Nova® 0-10V: NTFTV, Diva® 0-10V: DVTV
- Leviton: Decora 0-10V: IP710DL

FRK & LFK and SFK Series ETL Classified for retrofit in the following 6" architectural housings

- Halo: PD6V142E, PD6V120, PD6V501E, PD6V701E, PD6V1001E
- Juno: CV6-118T, CV6-126Q, CV6-126/32T, TC906, MX6-(50,70,100), M6-(70,100)
- Lithonia: LP6F, CCR62, LP6H, LP6, LV

